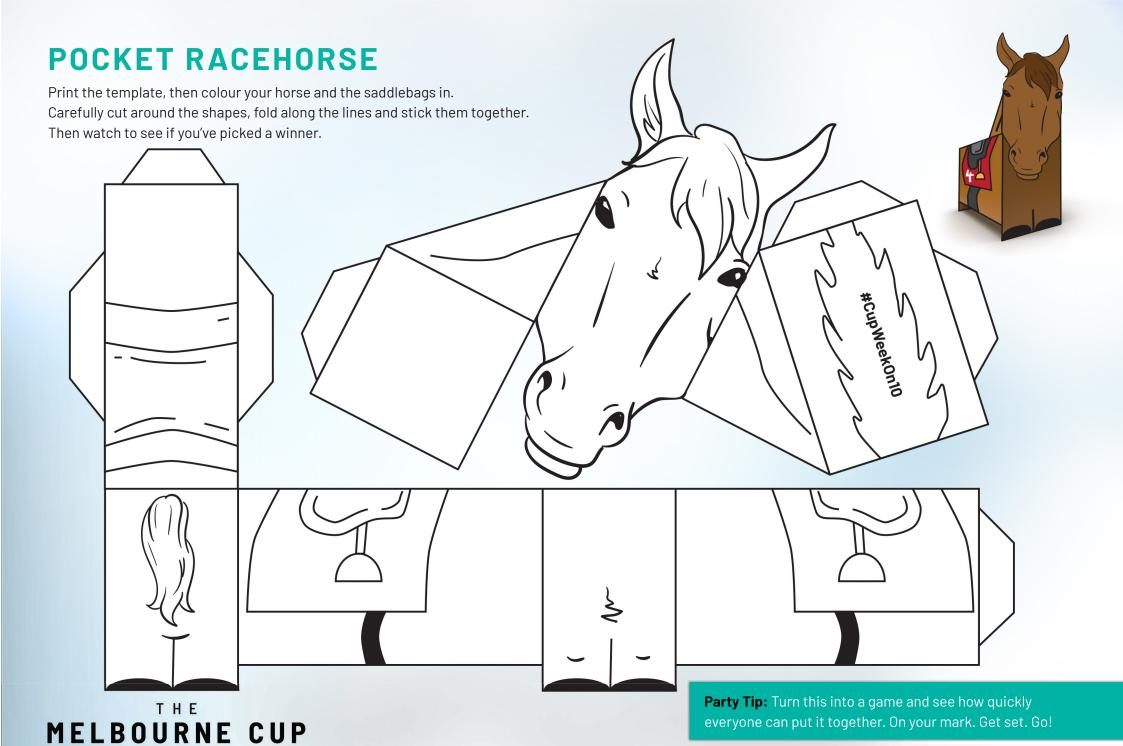


SATURDAY 31 OCTOBER - SATURDAY 7 NOVEMBER





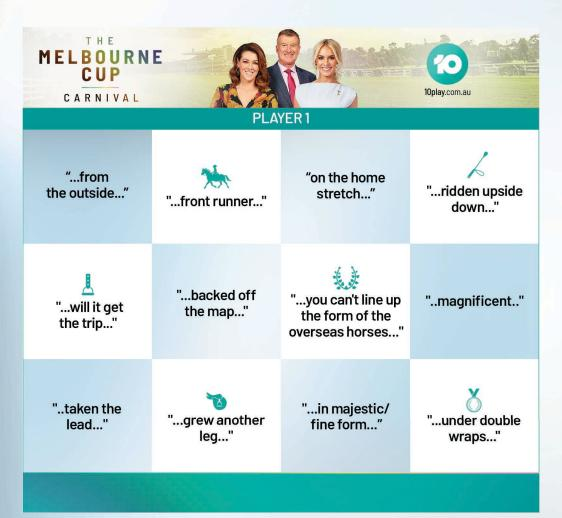
CARNIVAL

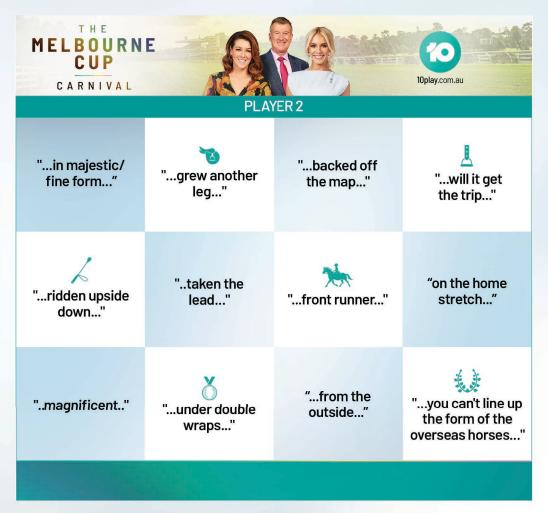
#CupWeekOn10 10play.com.au/melbourne-cup-carnival

CARNIVAL BINGO

Get even more competitive with a game of Carnival Bingo.

Print a sheet for each player, grab a pen and keep your eyes peeled – if one of the bingo squares matches an on-screen moment, mark it off. The first to mark off four squares in a row and shout 'Carnival Bingo!' wins.








CARNIVAL BINGO

Get even more competitive with a game of Carnival Bingo.

Print a sheet for each player, grab a pen and keep your eyes peeled – if one of the bingo squares matches an on-screen moment, mark it off. The first to mark off four squares in a row and shout 'Carnival Bingo!' wins.







AT HOME SELFIE "PHOTO BOOTH" PROPS

Just because you're not at the races, it doesn't mean you can't get those epic Insta pics. Simply print the props, cut them out and start posing!







AT HOME SELFIE "PHOTO BOOTH" PROPS

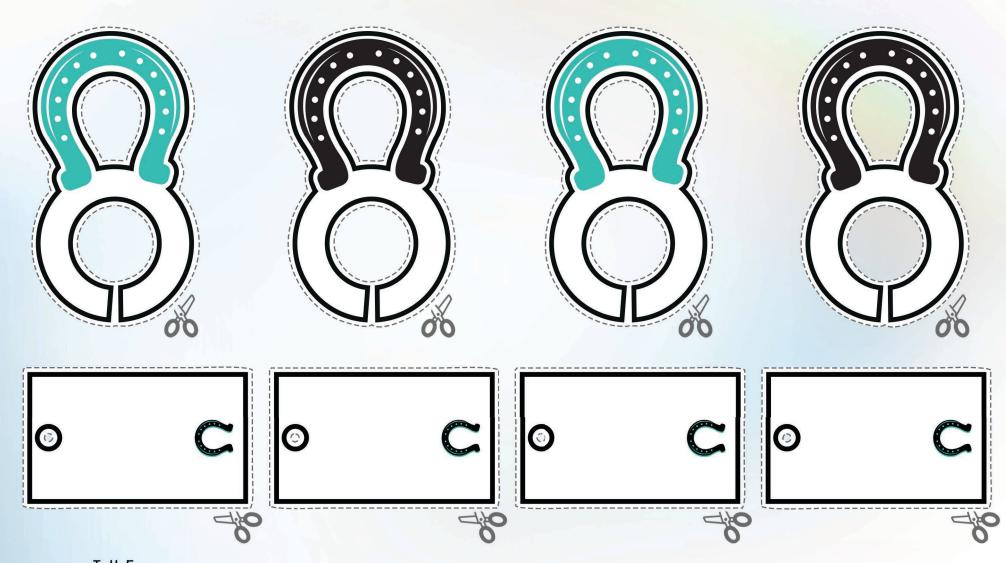
Just because you're not at the races, it doesn't mean you can't get those epic Insta pics. Simply print the props, cut them out and start posing!

CARNIVAL



GLASS TAGS

A good party is in the details, and what better way to have good luck than with horseshoe glass tags? Print these good luck charms, cut them out and attach them to toothpicks with some glue or sticky tape. Pour a drink, chuck the glass tag in and wait for your horse to win.



FLAG

CARNIVAL

It simple wouldn't be a Melbourne Cup Carnival party without your very own flag.

Print it out and stick it up on a wall so everyone knows exactly what we're celebrating.



#CupWeekOn10 10play.com.au/melbourne-cup-carnival

BUNTING

This custom Melbourne Cup Carnival bunting is the last piece of décor you need to throw the best carnival party. Simply cut out the pieces, punch the holes, thread through some string and voila, you're ready to party!

Party Tip:

Re-print the page a few more times to lengthen your bunting.

